

TSCC / TSCC-W

Multi-purpose screw clamp

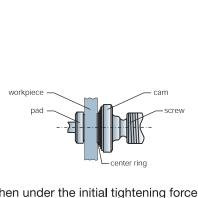
Application:

- For vertical and horizontal lifting and transportation of a large variety of steel structures
- Can also be attached upside down and be used as a (temporary) lifting point
- Jaw openings available from: 0 to 100 mm
- TSCC-W types are supplied with enlarged jaw opening
- Working load limit (WLL) 500 6000 kg.
- No min. WLL

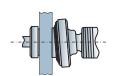
Features and Benefits:

- Special universal design ensures multi-purpose application of lifting steel structures
- Fitted with a moveable cam on the thread spindle which provides a powerful clamping force on the workpiece
- Equipped with a safety screw spindle mechanism, ensuring the clamp does not slip when lifting force is applied
- Lightweight design for easy handling
- Tough quality heavy duty drop forged body
- Forged alloy components, where required
- Maintenance-friendly, easy to exchange parts which are available upon request

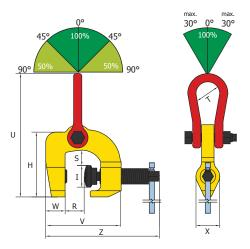


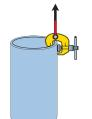


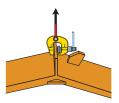


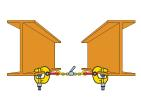


When under load









Article Nr.	Model	Capacity	Jaw opening	Dimensions in mm									Weight
		(kg/pc)	(R) (mm)	S	1	W	V	Z	U	Н	Т	Х	(kg/pc)
900500	0.5 TSCC	500	0 - 35	18	27,5	26	108	158	211	82	25	27	1
901000	1 TSCC	1000	0 - 40	29	42	40	150	220	232	140	46	46	3,6
901500	1.5 TSCC	1500	0 - 40	29	42	40	150	220	232	140	46	46	3,8
903000	3 TSCC	3000	0 - 60	38	50	46	190	280	278	184	50	60	7,8
906000	6 TSCC	6000	0-100	60	63	70	296	446	390	249	100	75	22
862711	1 TSCC-W	1000	50 - 100	88	42	50	225	258	273	190	45	46	6,3
862731	3 TSCC-W	3000	25 - 75	76	49	60	215	250	291	191	50	54	7,8